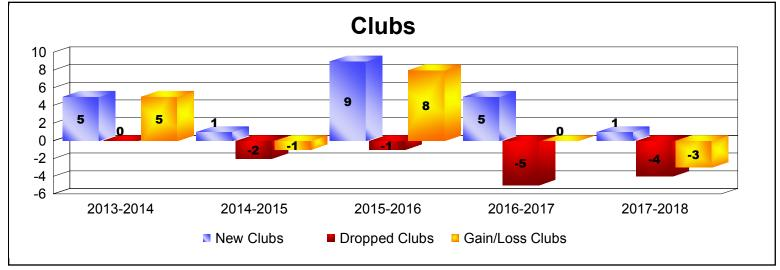
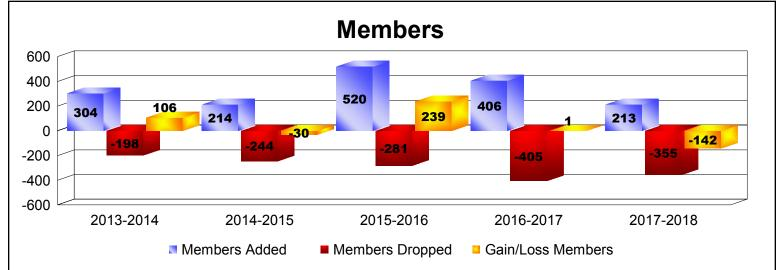
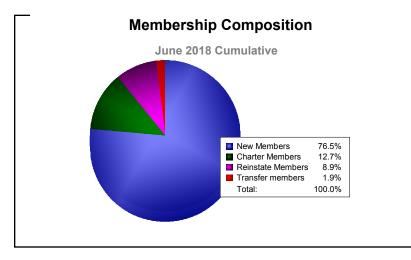
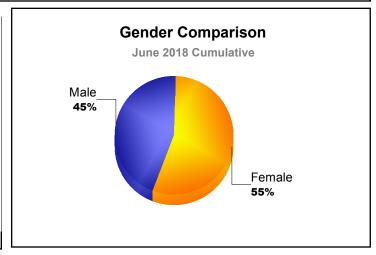
District G 1 As of June 2018 Cumulative

Year	New Clubs	Dropped Clubs	Gain/ Loss Clubs	New Members	Charter Members	Reinstate Members	Transfer Members	Total Member Added	Total Members Dropped	Gain/ Loss Members
2013-2014	5	0	5	158	138	7	1	304	-198	106
2014-2015	1	-2	-1	164	45	4	1	214	-244	-30
2015-2016	9	-1	8	271	236	7	6	520	-281	239
2016-2017	5	-5	0	247	146	7	6	406	-405	1
2017-2018	1	-4	-3	163	27	19	4	213	-355	-142
Average	4	-2	2	201	118	9	4	331	-297	35









MBR0065 Page 1 of 1 8/27/2018 9:21:46AM